

Tesla Motors Company Overview
Summer 2011

Forward-Looking Statements



Certain statements in this presentation, including statements relating to the development, testing, performance, pricing, attributes, schedule of development, launch, and volume expectations of Model S, Model X and Gen III; the ability to achieve revenue, gross margin and spending targets; the ability of Tesla to produce vehicles at its factory; the schedules related to, and the financial results expected from, Tesla's development programs with Daimler and Toyota; the sufficiency of current available funds to develop Model S and Model X; the quick charge capability of Model S; and the ability of Tesla to execute on its new interactive retail strategy and future store opening plans are "forward-looking statements" that are subject to risks and uncertainties. These forward-looking statements are based on management's current expectations, and as a result of certain risks and uncertainties, actual results may differ materially from those projected.

The following important factors, without limitation, could cause actual results to differ materially from those in the forward-looking statements: market acceptance of electric vehicles in general and new Tesla vehicle models, specifically Model S and Model X; delays in the design, manufacture, launch and financing of Model S, including the build-out of its manufacturing facility; the risk associated with a decline in revenues prior to the launch of Model S; achieving expected results from powertrain systems; competition in the automotive market; Tesla's ability to establish, maintain and strengthen the Tesla brand; the unavailability, reduction or elimination of governmental and economic incentives for electric vehicles; Tesla's ability to execute on its plans for its new interactive retail strategy and for new store openings as well as the risks and uncertainties identified under the sections captioned "Risk Factors" and "MD&A" in its Form 10-Q filed on August 12, 2011. Tesla disclaims any obligation to update information contained in these forward-looking statements.



Our Vision



Create the most compelling car company of the 21st century by driving the world's transition to electric vehicles





Tesla Product Roadmap





- Shipping since 2008
- Over 1,800 sold in over 30 countries
- Over 13 million miles driven



Tesla's

"S" Platform



- Available mid 2012*
- 20,000 units per year, pricing starting at \$49,900*
- World's first, production intent all-EV platform design



- Revealed by end of 2011
- Available late 2013*
- 10,000 15,000 units per year*
- Based on Model S platform



- Additional vehicle(s) that leverage the "S" platform
- Availability TBD



- Smaller vehicle platform; pricing starting at \$30K*
- Positioned for "mass-market" appeal and volume
- Availability TBD

Tesla's "Gen III" Platform

* - Estimated dates, volumes & pricing (net of US tax credit of \$7,500 for purchase of alt. fuel vehicles; credit may expire)

© Copyright 2011 Tesla Motors, Inc. Proprietary and Confidential, disclosed under NDA

Uniquely Positioned in Large Market



	Internal Combustion	Hybrid Electric	Plug-in Hybrid	Pure Electric
Performance Vehicles	POPUSCHE CONVETTE		K & B	Roadster
Premium Vehicles				Model S Model X
Small Premium Vehicles		MERCURY		Gen III
Family Vehicles	TOYOTA BOOK HYUNDRI	TOYOTA WISSAN	TOYOTA W	BYD Cod
Subcompact / City Vehicles	SUZUKI			smart (

World Class Applied Tech & Auto Experience




Elon Musk
CEO, Product Architect


SPACEX
SolarCity PayPal
Innovator of the Year

















Leadership in EV Technology

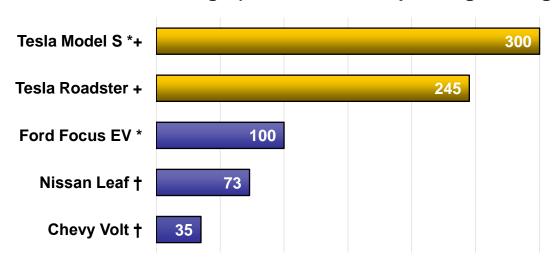
"Second place should need a telescope to see us" – Elon Musk



EV Leadership on Range & Cost

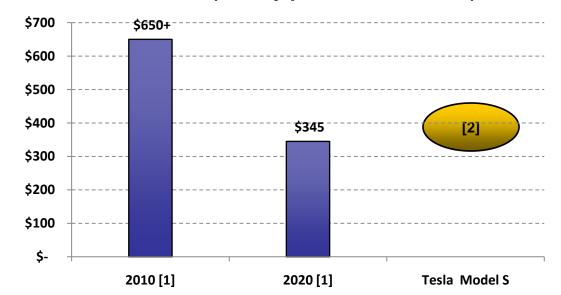


1. Tesla Leads on Range (maximum miles per single charge)



- * Estimated
- + EPA 2-cycle city/highway test
- † EPA derived 5-cycle test

2. Tesla Leads on Cost (battery pack cost in \$/kWh)



- [1] Cost Survey: Roland Berger Study LiB Value Chain and Cost Model (March 2010)
- [2] Tesla Model S Projected cost not disclosed. Includes all cells, electronics, packaging and labor costs



Comprehensive, Proprietary Technology



Integration Delivers a System that is Greater than Sum-of-the-Parts















18650 Cells

Battery Pack

Power Electronics

Motor

Gear Box

With Deep Intellectual Property and Patent Protection Throughout

- Unique Chemistry
- Proprietary Cathode Geometry
- Automotive-Grade Construction
- Passive Safety
 Features
- Modified Cell Case

- High Energy Density
- Active Cooling
- Mfg Trade Secrets
- Charge Balancing
- Active Safety Features

- Power Mgmt Software
- 2 Way Inverter
- Charge Mgmt Software
- On Board Charger
- Flux Phasing & Mgmt
- Compact Design
- Thermal Mgmt Software

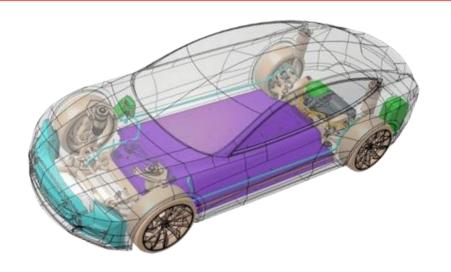
- Instant Peak Torque
- A/C Induction Motor
- No Rare Earth Metals
- 87% Avg Efficiency
- In House Mfg

- Proprietary Design
- Up to 18,000 RPM
- No Shifting
- In House Mfg

Over 40 Patents Awarded
Over 200 Patent Applications Pending

Company Culture of Relentless Innovation





Powertrain Performance Improvements from Roadster to Model S*

Battery Module		Power Electronics	Motor
Continuous Power	50%	Liquid Cooled	Liquid Cooled
Volumetric Energy Density	40%	Continuous Current 1 50%	Continuous Power @ 70 mph 100% (hill climbing ability)

^{*} Planned. Metrics reflect 230-mile range Model S.



EV Leadership Validated By ... 🕹 🚾 Panasonic.







Daimler

- \$76 million investment (via Blackstar)
- Smart fortwo EV battery packs/chargers for 2,100 vehicles
- Mercedes A-Class EV battery packs/chargers for 500 vehicles



- \$50 million investment
- Developing full drive train for RAV4 EV
 - Development Services contracts \$69 million
 - Production contract approximately \$100 million

Panasonic

- \$30 million investment
- Custom 18650 automotive cell in development
 - Improved life, performance & safety
 - Lower cost







Tesla EVs – A Disruptive Product Approach







Building Better Cars ...



Model S – The Archetypal Electric Vehicle



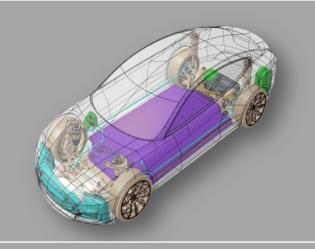
- World's First Production Platform for an Electric Vehicle
- Tapping the Benefits of an all EV Approach
- Blending World Class Vehicle Design and Electric Vehicle Technology



The Premium Sedan, Redefined









Technology

Aerodynamic profile

Fun to drive

Leading electric powertrain

Very low center of gravity

Design

Up to 300 mile range

45 min. quick charge capability

Seating for up to 7

Instantaneous acceleration

Performance

17-inch touchscreen

All aluminum body

Trunk in front

0-60 in ~ 6 seconds

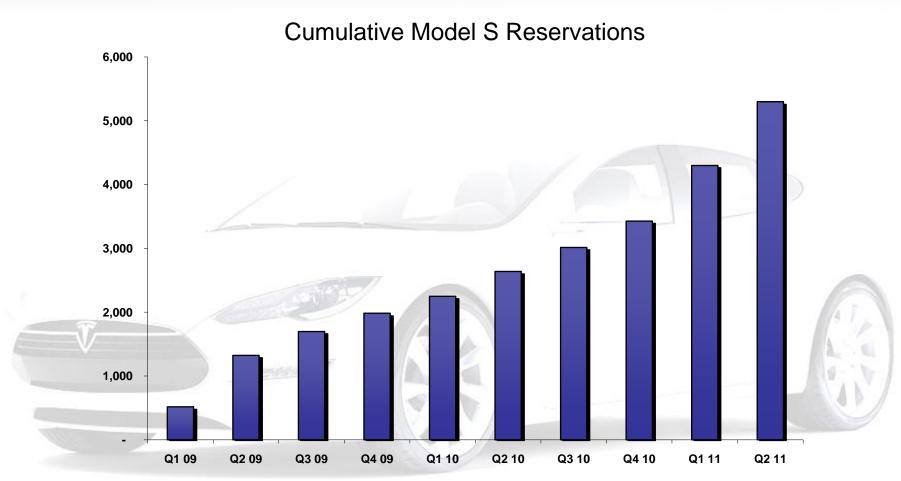
3G connectivity

5 star safety target



Model S - Strong Initial Demand





Minimum \$5,000 reservation price Limited marketing effort

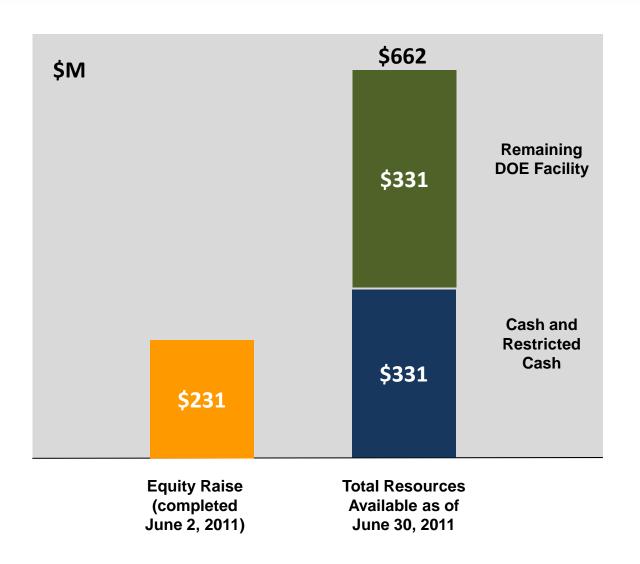
Model X – Second Vehicle from "S" Platform



Targets				
Product Vision	Functionality of a minivan, but cooler than an SUV			
Prototype Reveal	End of year 2011			
First Deliveries	Q4 2013			
Vehicle Platform	Same as Model S			
Range	Three range options, similar to Model S			
Volume	10,000 - 15,000 / yr			
Price and Gross Margin	Similar to Model S			
Manufacturing Plan	Off Model S line in Fremont			
Investment	~ \$150 million			

Sufficient Capital to Deliver Model S & Model X





No need to raise additional funds for Model S and Model X

Tesla – A Differentiated Car Company





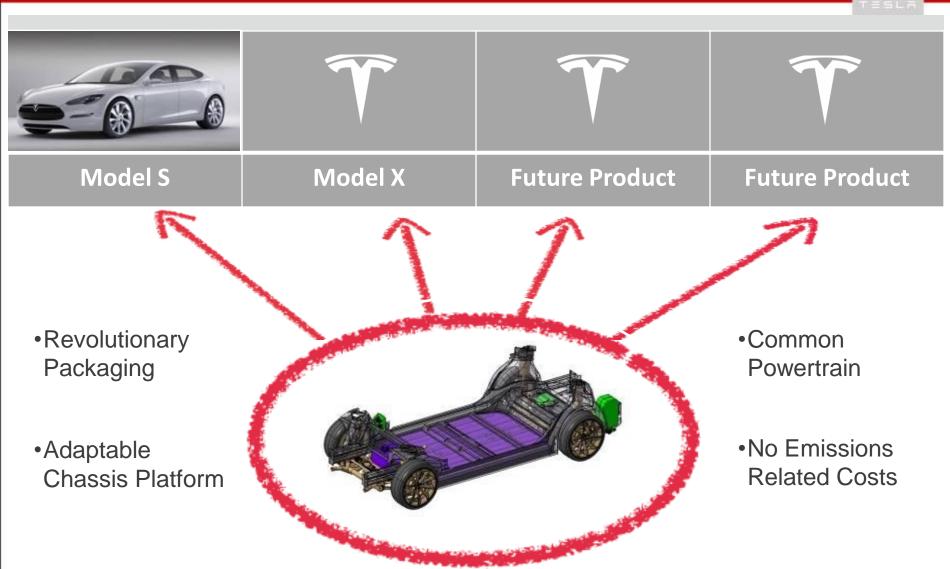


Efficient Product Development ... Transforming the Customer Experience



S Platform = Rapid, Low-Cost Product Development



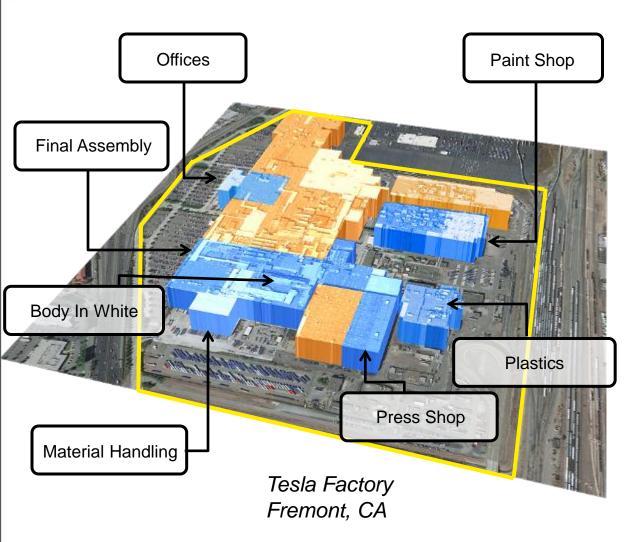


Leveraging the unique benefit of the electric powertrain



Low Plant Investment – Fremont Facility





- 5 million ft² / 200+ acres
- 400,000+ unit historical capacity
- \$42MM purchase price
- Equipment purchased at attractive prices



Planned Model S Facilities



Future Programs

Tesla-Owned Distribution & Service

T

- Control of shopping & service experience
- Capture full retail price
- Lower facilities, warranty and inventory cost



Re-inventing the Customer Experience

Interior





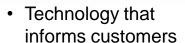


Transparent and inviting

Affluent, high-traffic locations



- Engage
- Excite
- > Inform



- "Product Specialists" to answer questions
- Display vehicles open for customers to sit in



 Conveniently located parking area for test-drives and Tesla vehicle charging

Consistent Performance



Area	Performance to Date	
Model S	 Completed alpha build on time Manufacturing plan on track for mid-2012 launch Strong reservations growth 	
Powertrain	 Increased Daimler Smart fortwo orders Daimler A Class development milestones achieved Toyota RAV4 EV development milestones achieved 	
Roadster	Solid sales, margin improvement	
Department of Energy	Achieved all powertrain loan milestonesOn track with all Model S loan milestones	
Financial	Strong delivery of financial metricsNo change in Model S target margin	

Since our IPO in July 2010 . . .



	At IPO	As of June 30, 2011
Roadsters Sold	1,063	1,800+
Miles Driven	4,000,000	13,000,000+
Countries	22	30+
Model S Reservations	2,200	5,300+
Model S Status	In Design	Alpha Build Complete, Testing Underway
Model S Facility	Under Contract	Installing Equipment
Stores	10	18
Employees	650	1,200+
Strategic Agreements	Daimler	Daimler, Toyota & Panasonic

Operating Targets



- 2012
 - Start deliveries of Model S 5000 Units
 - Toyota RAV4 EV Production Begins
 - End of Roadster sales @ 2,500 Units

- 2013
 - 20,000 Model S Units
 - 25% Gross Margin
 - Start Deliveries of Model X Late 2013





